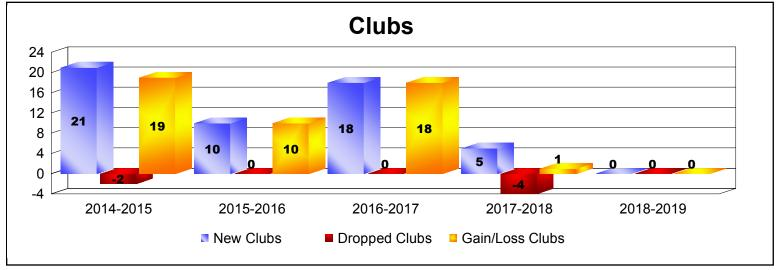
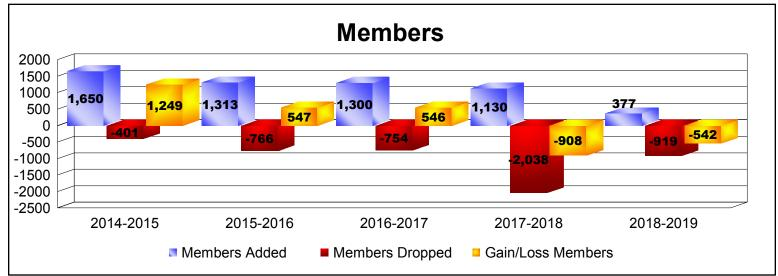
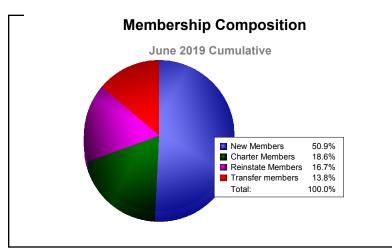
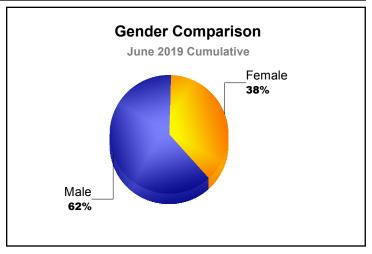
District 380 As of June 2019 Cumulative

Year	New Clubs	Dropped Clubs	Gain/ Loss Clubs	New Members	Charter Members	Reinstate Members	Transfer Members	Total Member Added	Total Members Dropped	Gain/ Loss Members
2014-2015	21	-2	19	867	702	55	26	1650	-401	1249
2015-2016	10	0	10	757	380	146	30	1313	-766	547
2016-2017	18	0	18	672	562	43	23	1300	-754	546
2017-2018	5	-4	1	510	377	208	35	1130	-2038	-908
2018-2019	0	0	0	192	70	63	52	377	-919	-542
Average	11	-1	10	600	418	103	33	1154	-976	178









MBR0065 Page 1 of 1 10/3/2019 3:09:20PM